



UBS Global Financial Services Conference

BBVA: Recurrent and sustainable earnings

NY, May 13th 2009











Disclaimer



This document is only provided for information purposes and does not constitute, nor must it be interpreted as, an offer to sell or exchange or acquire, or an invitation for offers to buy securities issued by any of the aforementioned companies. Any decision to buy or invest in securities in relation to a specific issue must be made solely and exclusively on the basis of the information set out in the pertinent prospectus filed by the company in relation to such specific issue. Nobody who becomes aware of the information contained in this report must regard it as definitive, because it is subject to changes and modifications.

This document contains or may contain forward looking statements (in the usual meaning and within the meaning of the US Private Securities Litigation Act of 1995) regarding intentions, expectations or projections of BBVA or of its management on the date thereof, that refer to miscellaneous aspects, including projections about the future earnings of the business. The statements contained herein are based on our current projections, although the said earnings may be substantially modified in the future by certain risks, uncertainty and others factors relevant that may cause the results or final decisions to differ from such intentions, projections or estimates. These factors include, without limitation, (1) the market situation, macroeconomic factors, regulatory, political or government guidelines, (2) domestic and international stock market movements, exchange rates and interest rates, (3) competitive pressures, (4) technological changes, (5) alterations in the financial situation, creditworthiness or solvency of our customers, debtors or counterparts. These factors could condition and result in actual events differing from the information and intentions stated, projected or forecast in this document and other past or future documents. BBVA does not undertake to publicly revise the contents of this or any other document, either if the events are not exactly as described herein, or if such events lead to changes in the stated strategies and intentions.

The contents of this statement must be taken into account by any persons or entities that may have to make decisions or prepare or disseminate opinions about securities issued by BBVA and, in particular, by the analysts who handle this document. This document may contain summarised information or information that has not been audited, and its recipients are invited to consult the documentation and public information filed by BBVA with stock market supervisory bodies, in particular, the prospectuses and periodical information filed with the Spanish Securities Exchange Commission (CNMV) and the Annual Report on form 20-F and information on form 6-K that are disclosed to the US Securities and Exchange Commission.

Distribution of this document in other jurisdictions may be prohibited, and recipients into whose possession this document comes shall be solely responsible for informing themselves about, and observing any such restrictions. By accepting this document you agree to be bound by the foregoing Restrictions.



Outstanding earnings performance through the crisis Recurrent and high quality operating income Strong profitability and organic capital generation Improving asset quality trends Conclusions



Outstanding earnings performance through the crisis Recurrent and high quality operating income Strong profitability and organic capital generation Improving asset quality trends Conclusions



Outstanding earnings performance in 2008

	2007	2008
Net attributable profit ranking	11 th	2 nd
Market capitalization ranking	17 th	7 th ↔
Total relative shareholder return *	3rd	1st
S&P rating	AA-	AA Û

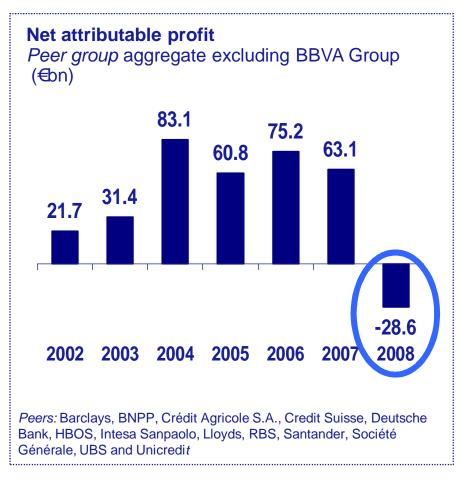
... as a consequence of a prudent management and corporate positioning in retail banking

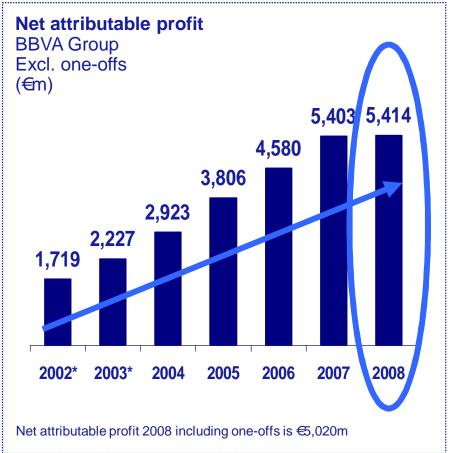
Confirming the recurrent nature and sustainability **BBVA** of our business model

Superior performance



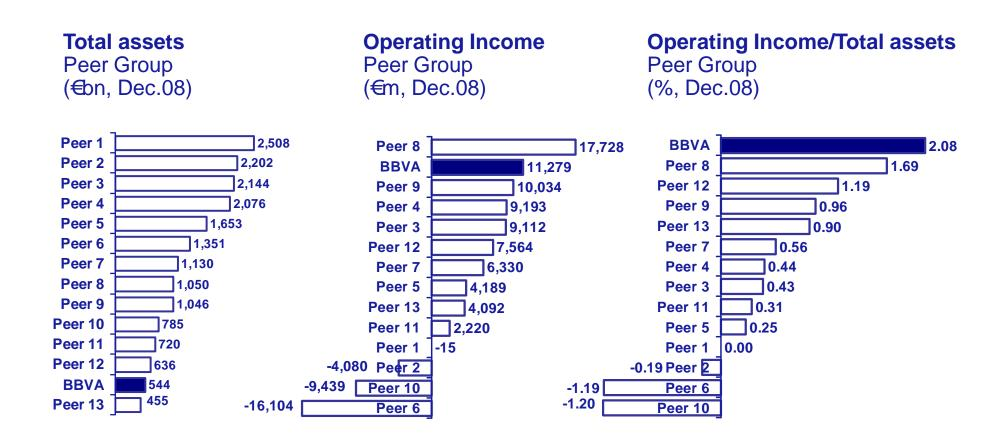
Sustainable profit





2008, a year in which the crisis has clearly taken a toll on the financial industry





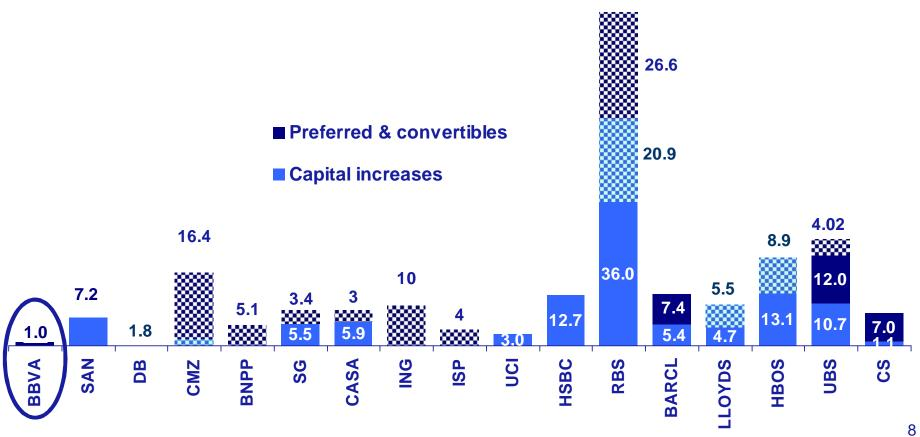
Strong operating income is a distinct feature of the BBVA Group



Capital actions have been diverse in 2008, mirroring the differences in business models and strategies

Capital actions executed or announced since January 2008 (€Bn) **Excludes M&A driven capital increases**

(Checkered = government sponsored)



Organic capital generation in 2008 is also an evidence of such differences



CORE CAPITAL	31 Dec. 2008	Capital growth ex capital increases
BBVA Group	6.20%	+0.40 p.p.
Peer 1*	6.30%	+0.30 p.p.
Peer 2*	8.57%	-0.11 p.p.
Peer 3*	5.87%	-0.21 p.p.
Peer 4	5.42%	-0.28 p.p.
Peer 5**	7.00%	-0.41 p.p.
Peer 6*	6.39%	-0.41 p.p.
Peer 7	5.80%	-0.50 p.p.
Peer 8*	7.23%	-0.69 p.p.
Peer 9	6.84%	-1.35p.p.
Peer 10**	7.60%	-1.37 p.p.
Peer 11*	8.59%	-3.25 p.p.
Peer 12	5.60%	-4.84 p.p.
Peer 13	4.12%	-5.49 p.p.

^{*}Estimated Core capital Dec.07 calculated as (Core capital BISII/Core capital BISI)
** Core capital according to BIS I



Outstanding earnings performance through the crisis Recurrent and high quality operating income Strong profitability and organic capital generation Improving asset quality trends

Conclusions



First quarter 2009: encouraging signs and reassuring 2008 strengths

BBVA's operating income is based on ...

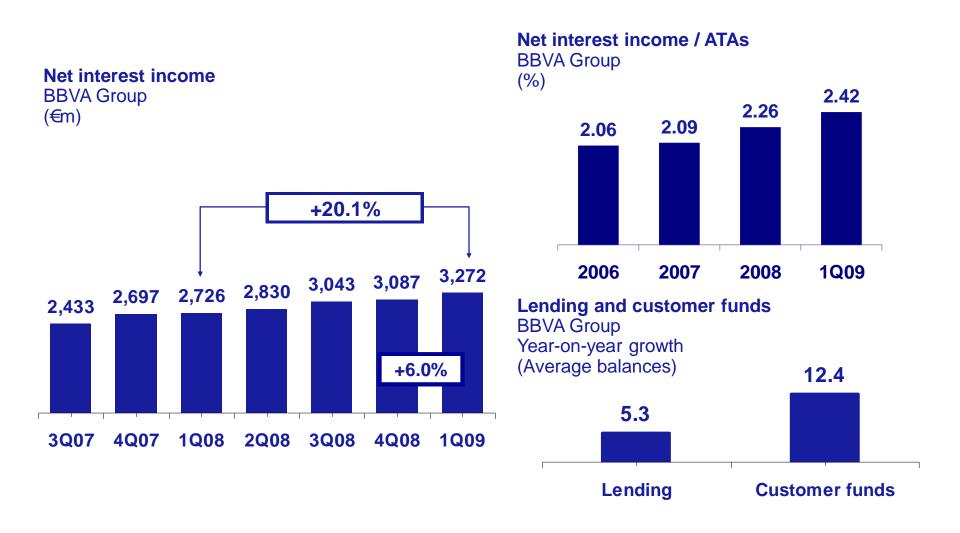
High quality of gross income

Focus on pricing and mix management

Strict cost control

Strong growth of net interest income

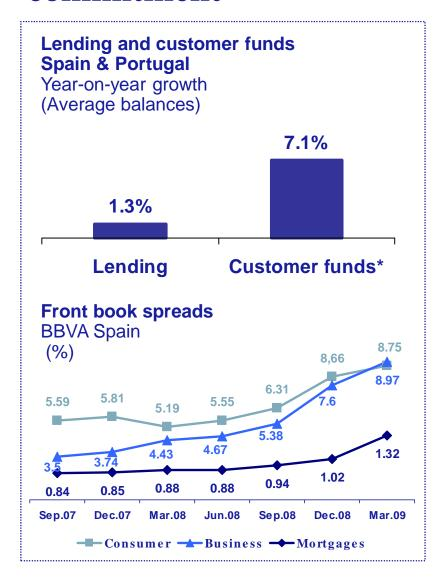


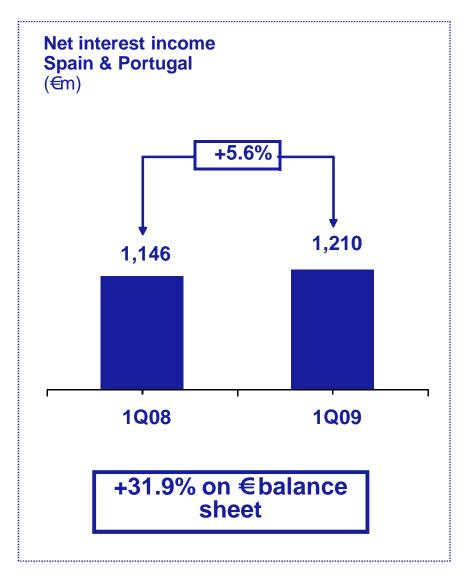


Appropriate management of the slowdown and focus on pricing

Focus on pricing, a clear management commitment

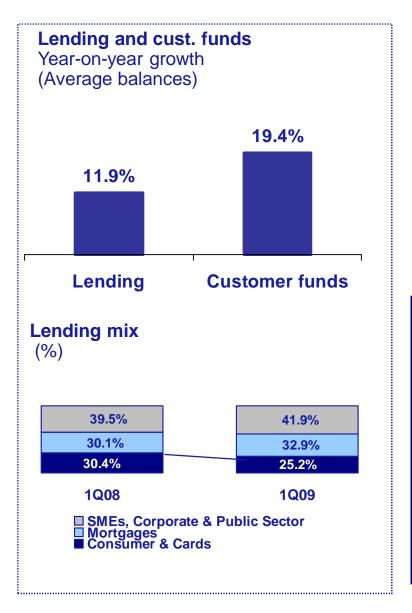


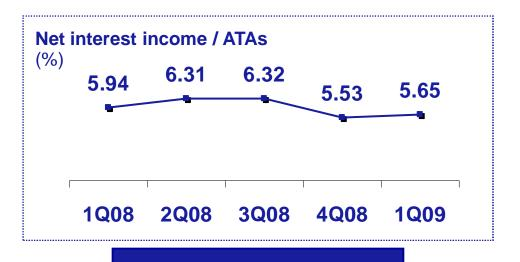


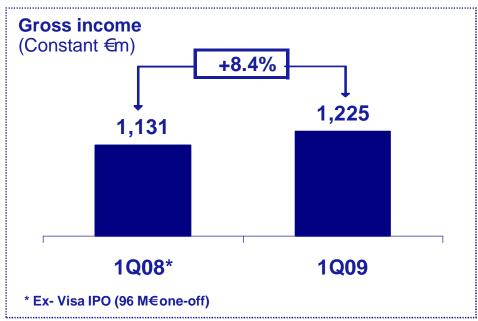


In Mexico: good levels of business activity and prices maintained with lower-risk mix

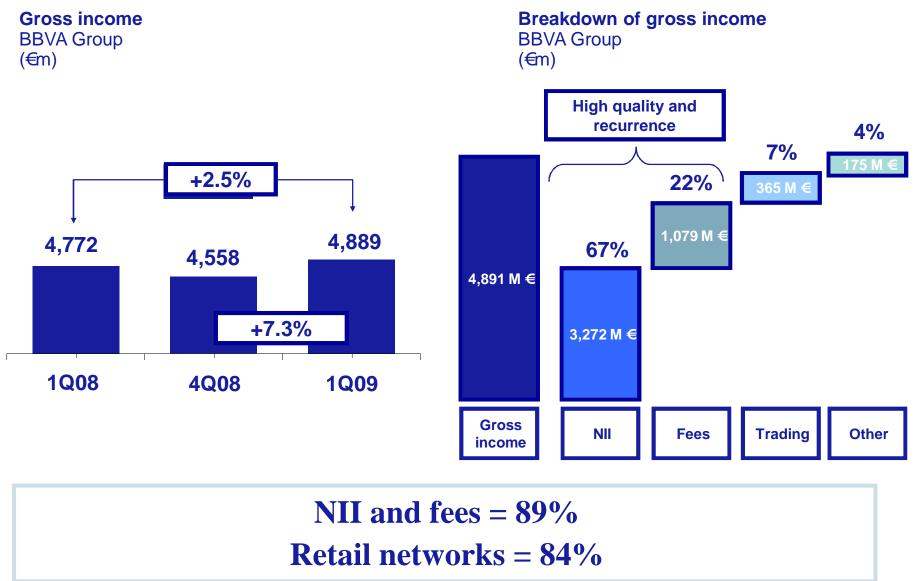








Delivering high quality gross income, with marginal BBVA contribution of trading income



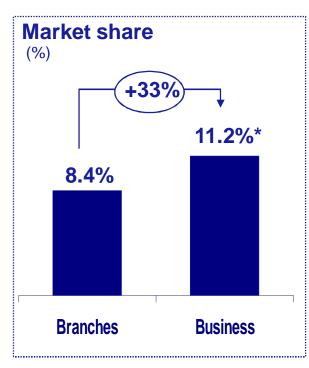


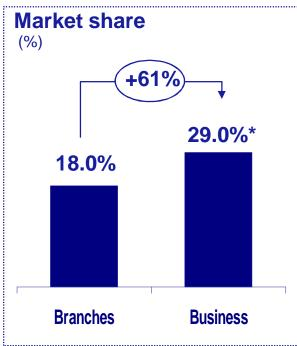
Firmly controlling costs, aiming to be the least cost producer in the industry

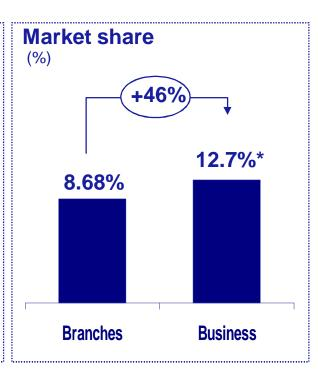


Mexico

South America



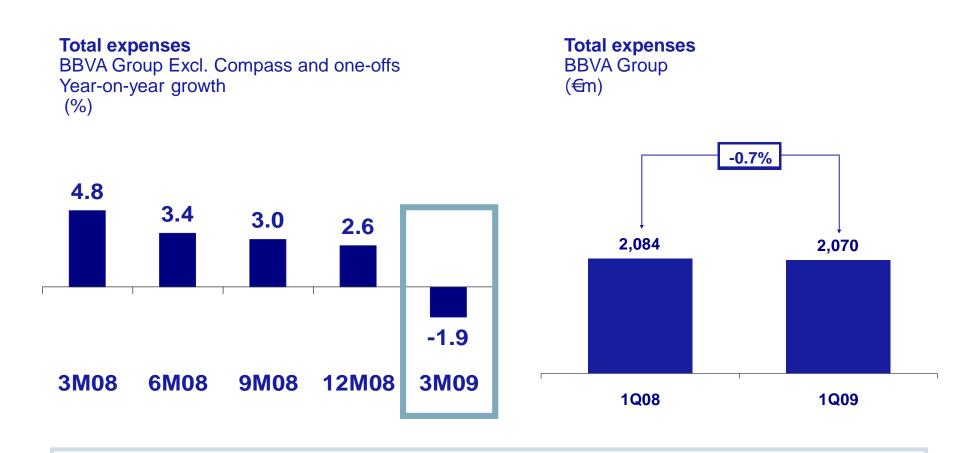




Operating efficient networks is key given their weight in the Group's cost structure



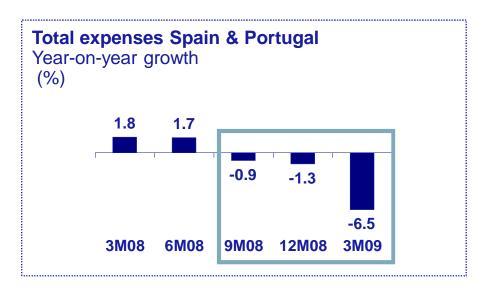
To do so the Group has been working on its Transformation plan for years ...

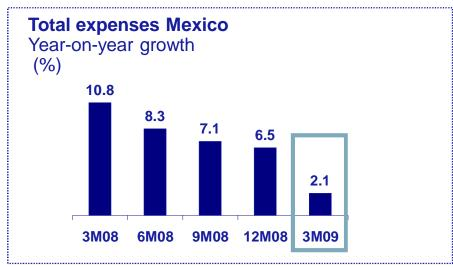


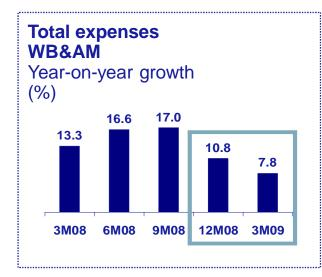
Estimated growth of expenses in 2009: +0%

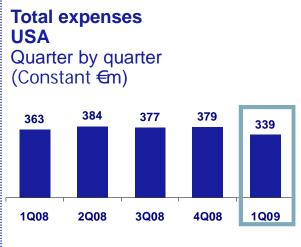


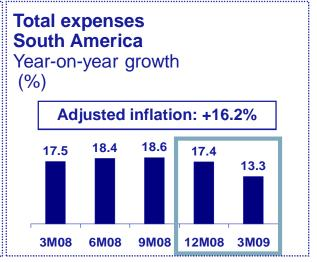
... starting its implementation in Spain & Portugal and soon after in all other units









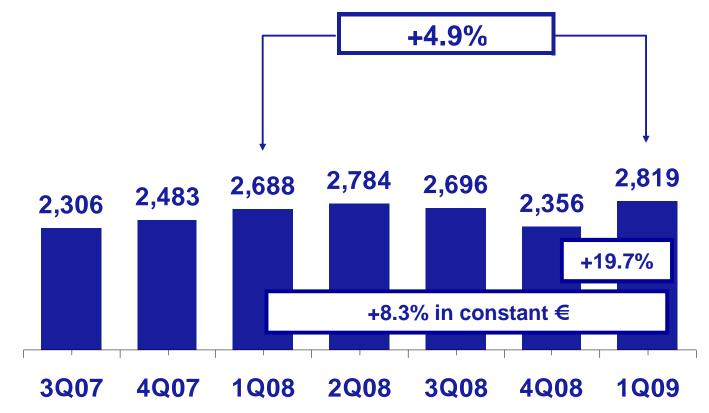






Operating income BBVA Group

(€m)

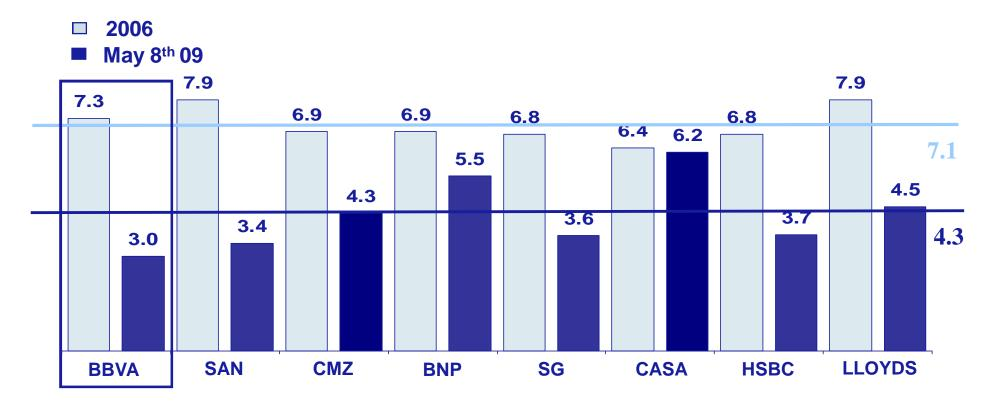


BBVA's operating income: Low beta + high alpha



Is the market pricing operating income strength?

Evolution of market Cap. to operating income



The market will eventually return to earnings metrics

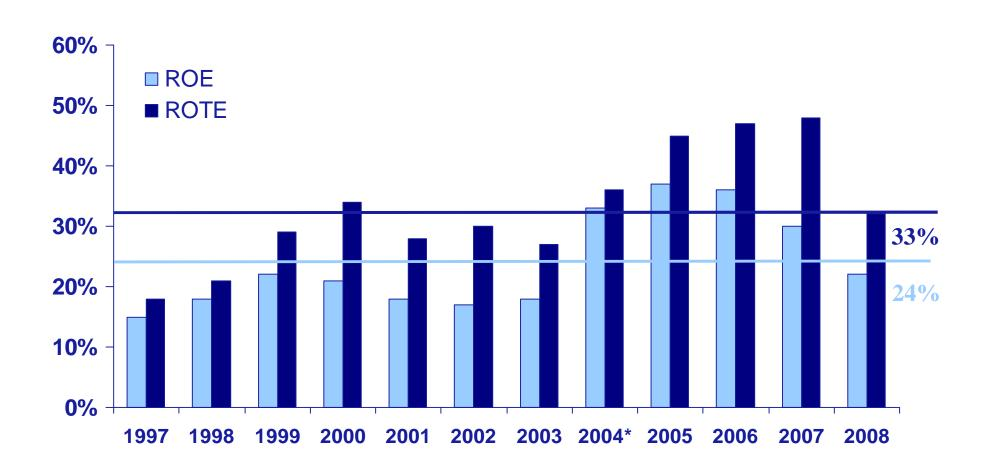


Outstanding earnings performance through the crisis Recurrent and high quality operating income Strong profitability and organic capital generation Improving asset quality trends

Conclusions



BBVA has managed to maintain very strong profitability levels, even in downturns

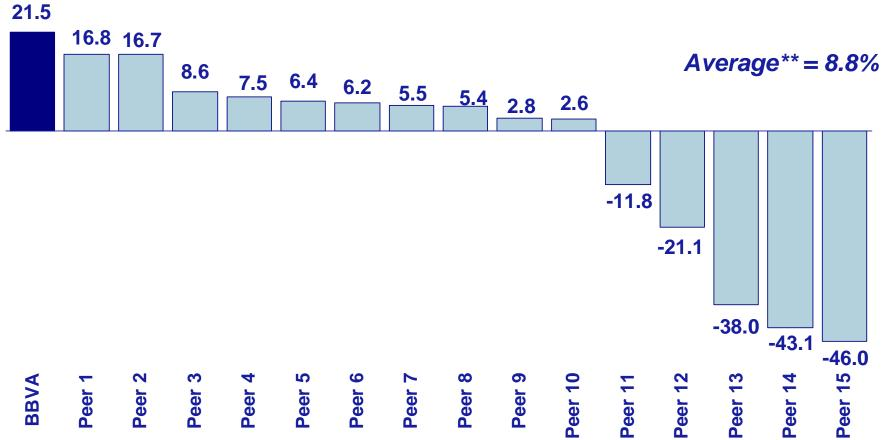


* Implementation of IAS



A feature that stands out in the current context





^{*} Calculated as Reported Net Income / Average Reported Equity

^{**} Excludes DB, RBS, HBOS, UBS y CS, that reported losses in 2008
PEERs: BARC, BNPP, CASA, CMZ, CS, DB, HBOS, HSBC, ISP, LLOY, RBOS, SAN, SG, UBS and UCI



And we continue to do so in 1Q09

1Q09 profitability ratios (%)

ROA: 1.00%

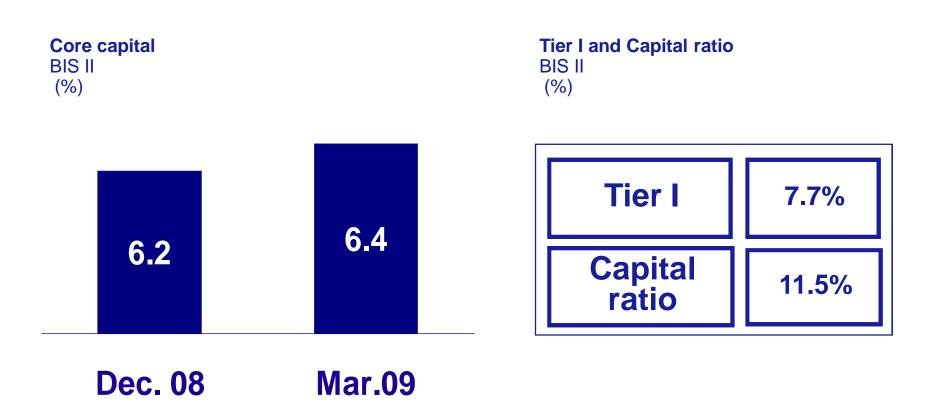
RoRWA: 1.88%

ROE: 19.4%

ROTE: 26.7%



Which allow us to continue generating capital organically



Organic generation of capital: +20 b.p.



Outstanding earnings performance through the crisis Recurrent and high quality operating income Strong profitability and organic capital generation Improving asset quality trends Conclusions



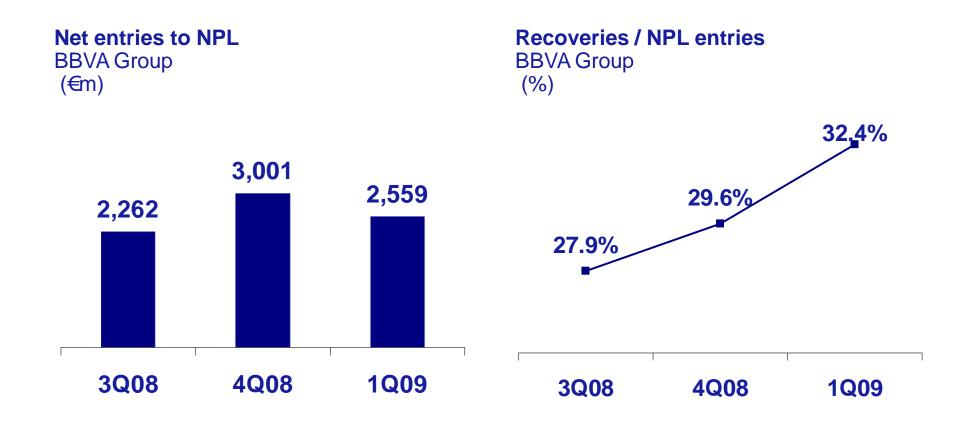


Lower entries to NPLs Provisioning in line with 2H08 Preservation of generic provisions Ample coverage by provisions and collateral



Lower entries to NPL and higher success with recoveries...





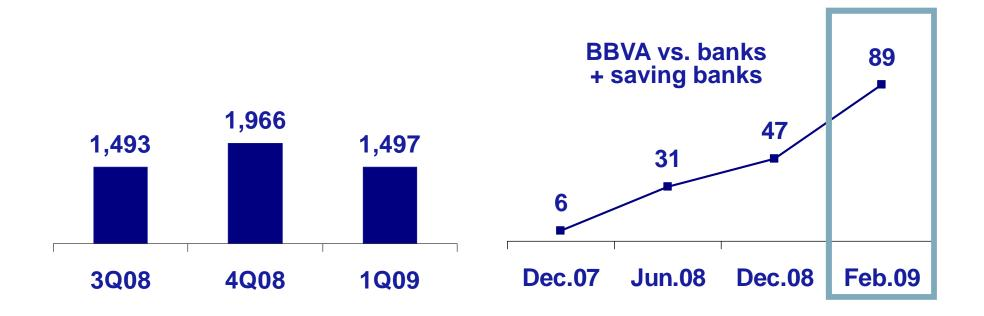
Net entries to NPLs down 15% in the quarter



... with special relevance in the case of Spain & Portugal ...

Net entries to NPL Spain & Portugal (€m)

NPA ratio differential vs. the system BBVA Spain vs. banks and saving banks

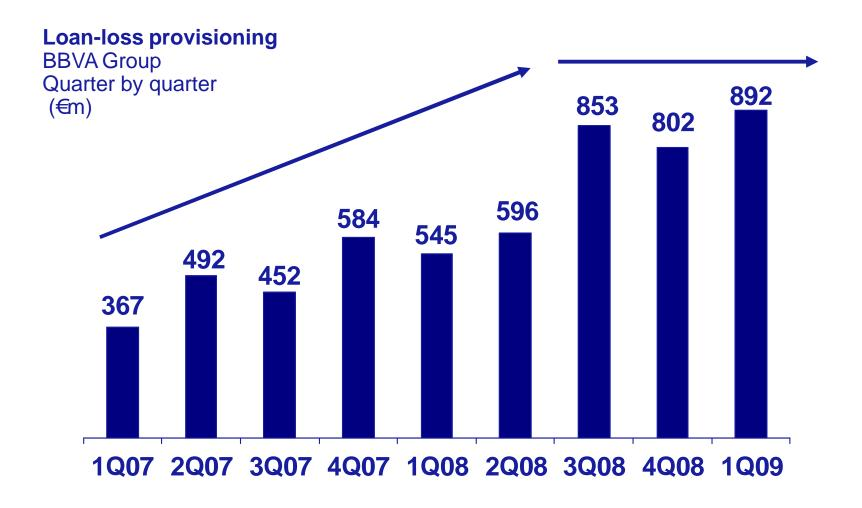


... which enables us to continue improving our relative position



Provisioning starts to stabilise ...



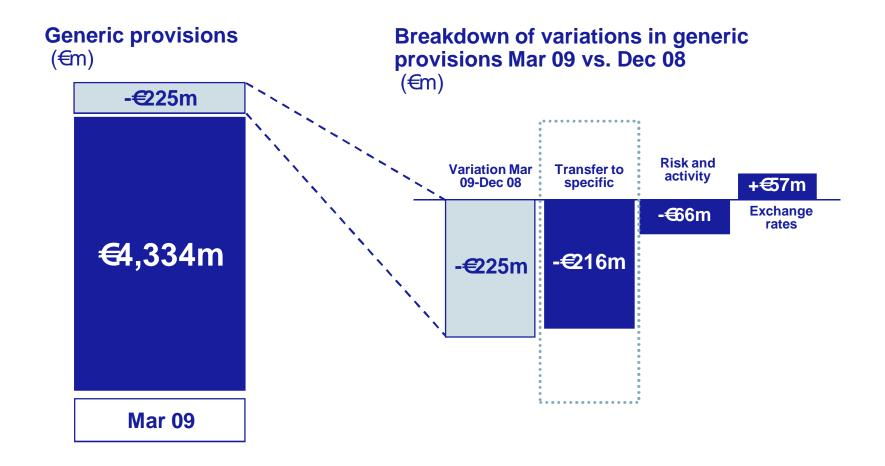


Risk premium stabilizing at all units



Limited release of generic provisions to preserve a balance for future quarters ...






Release of €216m in 1Q09 (vs. €300m in 4Q08) to offset the charge for specific provisions



Ample coverage by provisions and collateral

BBVA

Doubtful assets and property acquired (€m)



Collateral exceeds net value of doubtful assets by €2,744m In addition, about €4,991m of generic and substandard provisions



Outstanding earnings performance through the crisis

Recurrent and high quality operating income

Strong profitability and organic capital generation

Improving asset quality trends

5 Conclusions

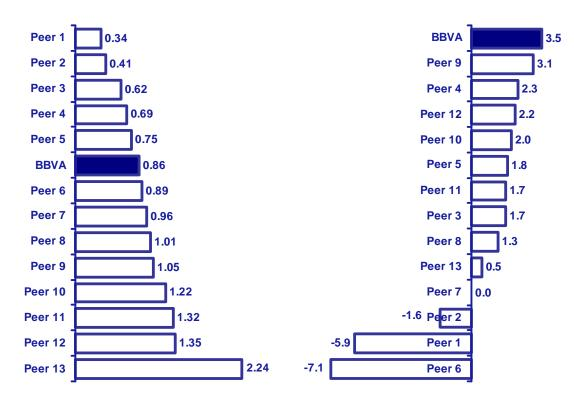
BBVA

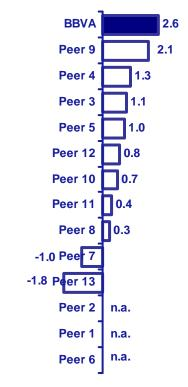
Sizeable and recurrent operating profit, a key buffer for asset quality deterioration

Cost of risk Peer Group (%, Dec 08)

Operating profit¹ as maximum cost of risk ² Peer Group (%, Dec 08)







^{1.} Operating profit as old account

^{2.} Maximum cost of risk supported by operating profit without generating losses

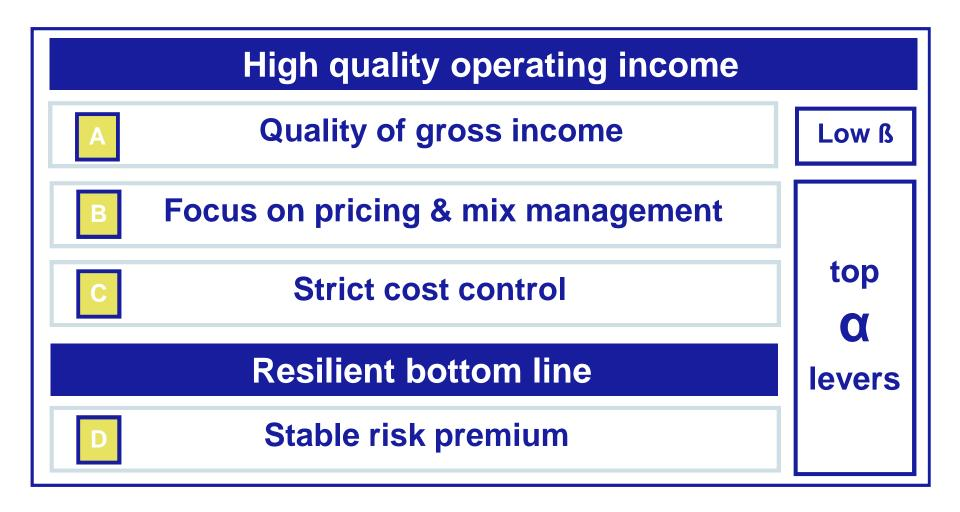


BBVA's management is committed to maintain this outstanding performance

Management priorities Price management Cost control Proactive management of asset quality Widen relative advantage Vs Peers



Preserving the attractiveness of our investment case



Strong profitability advantage





UBS Global Financial Services Conference

BBVA: Recurrent and sustainable earnings

NY, May 13th 2009









